

NAME DATE DRAWN 8/5/21 CHECKED ENG APPR.

ALL DIMENSIONS ARE IN INCHES AND ARE NOMINAL. DIMENSIONS ON ACTUAL TRAILER MAY VARY FROM WHAT IS SHOWN ON PRINT BASED ON ACTUAL FRAMING AND TRAILER STRUCTURE. UNLESS NOTED AS CRITICAL

PROPRIETARY AND CONFIDENTIAL

THE INFORMATION CONTAINED IN THIS DRAWING IS THE SOLE PROPERTY OF INTECH TRAILERS. ANY REPRODUCTION IN PART OR AS A WHOLE WITHOUT THE WRITTEN PERMISSION OF INTECH TRAILERS IS PROHIBITED.

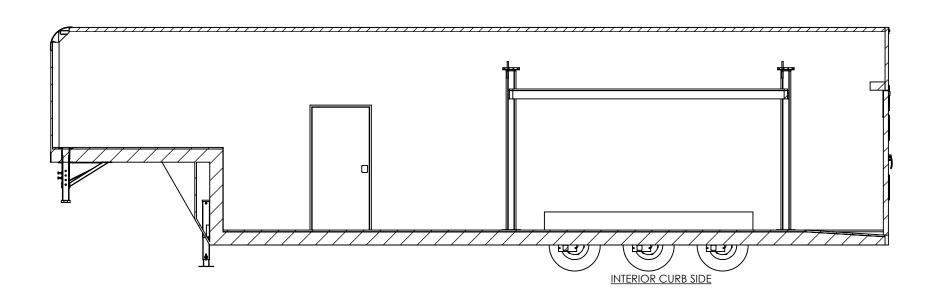
TEMPLATE BGSA8.5x42TTA FLOORPLAN

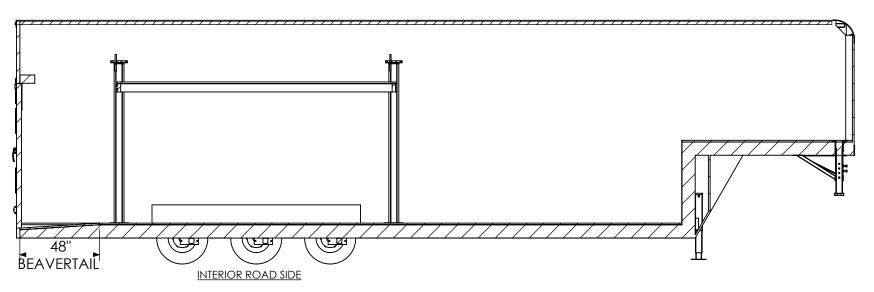
inTech Trailers

DWG. NO. REV. Α BGSA8.5 TTA Trailer Assembly SCALE: 1:58 SHEET 1 OF 4

GRID = 12" x 12"

T:\SolidWorks CAD\Work Standards\Grid Prints\BGSA\





STANDARD:

- INTERIOR HEIGHT - 120" - ENTRANCE DOOR - 36"

PROPRIETARY AND CONFIDENTIAL

THE INFORMATION CONTAINED IN THIS DRAWING IS THE SOLE PROPERTY OF INTECH TRAILERS. ANY REPRODUCTION IN PART OR AS A WHOLE WITHOUT THE WRITTEN PERMISSION OF INTECH TRAILERS IS PROHIBITED.


NAME DATE DRAWN 8/5/21 CHECKED ENG APPR.

ALL DIMENSIONS ARE IN INCHES AND ARE NOMINAL. DIMENSIONS ON ACTUAL TRAILER MAY VARY FROM WHAT IS SHOWN ON PRINT BASED ON ACTUAL FRAMING AND TRAILER STRUCTURE. UNLESS NOTED AS CRITICAL

inTech Trailers

TEMPLATE BGSA8.5x42TTA INTERIOR SIDES

DWG. NO. REV. BGSA8.5 TTA Trailer Assembly SHEET 2 OF 4 SCALE: 1:58



PROPRIETARY AND CONFIDENTIAL

THE INFORMATION CONTAINED IN THIS DRAWING IS THE SOLE PROPERTY OF INTECH TRAILERS. ANY REPRODUCTION IN PART OR AS A WHOLE WITHOUT THE WRITTEN PERMISSION OF INTECH TRAILERS IS PROHIBITED.

DRAWN NjM 8/5/21 CHECKED ENG APPR.

ALL DIMENSIONS ARE IN INCHES AND ARE NOMINAL. DIMENSIONS ON ACTUAL TRAILER MAY VARY FROM WHAT IS SHOWN ON PRINT BASED ON ACTUAL FRAMING AND TRAILER STRUCTURE. UNLESS NOTED AS CRITICAL

TEMPLATE

BGSA8.5x42TTA INTERIOR FRONT

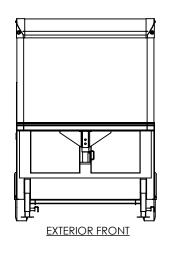
DWG. NO.

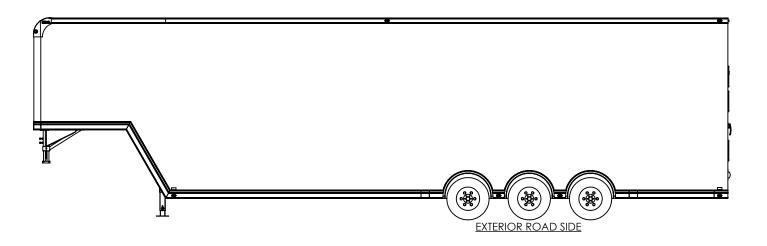
BG\$A8.5 TTA Trailer Assembly

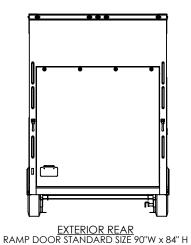
SCALE: 1:25

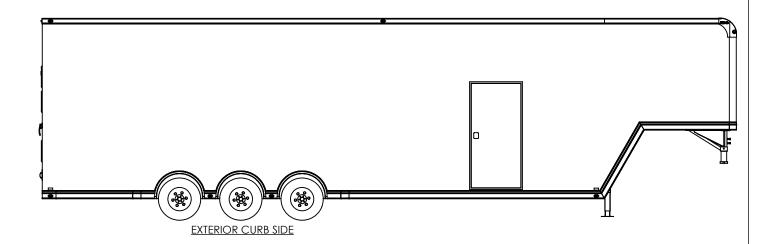
REV.
A

SHEET 3 OF 4









PROPRIETARY AND CONFIDENTIAL

THE INFORMATION CONTAINED IN THIS DRAWING IS THE SOLE PROPERTY OF INTECH TRAILERS. ANY REPRODUCTION IN PART OR AS A WHOLE WITHOUT THE WRITTEN PERMISSION OF INTECH TRAILERS IS PROHIBITED.

	NAME	DATE	
DRAWN	NjM	8/5/21	
CHECKED			
ENG APPR.			

TEMPLATE BGSA8.5x42TTA EXTERIOR

ALL DIMENSIONS ARE IN INCHES
AND ARE NOMINAL. DIMENSIONS
ON ACTUAL TRAILER MAY VARY
FROM WHAT IS SHOWN ON PRINT
BASED ON ACTUAL FRAMING AND
TRAILER STRUCTURE, UNLESS
NOTED AS CRITICAL

SCA

 DWG. NO.
 REV.

 BG\$A8.5 TTA Trailer Assembly
 A

 SCALE: 1:70
 SHEET 4 OF 4

inTech Trailers

T:\SolidWorks CAD\Work Standards\Grid Prints\BGSA\